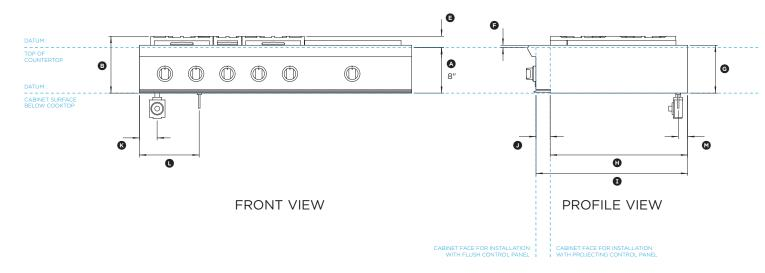


PLAN VIEW

20

inches



FISHER & PAYKEL

DATA SHEET 48" Professional Gas Cooktop

Model no:

CPV2-485

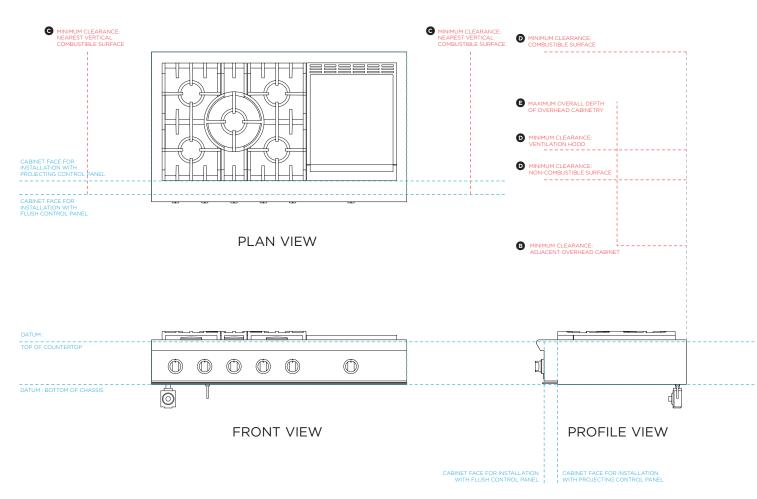
(refer page 3 for metric measurements)

Product Dimensions	in
A Height below countertop datum to bottom of chassis	8"
Overall height of product (bottom of chassis to top of grates)	9 15/16"
© Overall width of cooktop	47 7/8"
Overall depth of cooktop	28 1/8"
Height above countertop datum to top of grates	1 15/16"
F Height from countertop datum to chassis top surface	3/8"
© Height of chassis	8 3/8"
Depth from rear of chassis to cabinetry datum - projecting	24 3/16"
Depth from rear of chassis to cabinetry datum - flush	26 11/16"
① Depth of control panel	2 1/2"
Distance from left edge of chassis to center line of gas inlet	3"
Distance from left edge of chassis to center line of power cord	10 1/2"
Distance from rear edge of chassis to center line of gas/power	1 5/8"

in
8"
min 48"
max 243/16" max 2611/16"

INDICATES CABINETRY DATUM -----INDICATES CUTOUT ------

DATE: **24.04.2018**



FISHER & PAYKEL

DATA SHEET 48" Professional Gas Cooktop

Model no:

CPV2-485

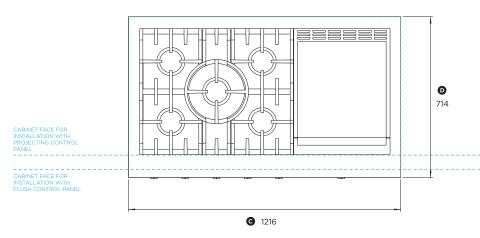
(refer page 4 for metric measurements)

Cabinetry Dimensions		in	
_	Minimum width of ventilation hood installed above cooktop - not shown*	48"	
_	Minimum vertical distance between countertop and cabinet extending above counter	18"	
_	Minimum clearance from left and right edge of range to nearest vertical combustible surface	12"	
	Minimum clearance from cooking surface to: - combustible surface centered above the cooking surface - combustible covering for ventilation hood centered above	54"	
	the cooking surface	36"	
	- non-combustible surface centered above the cooking surface	30"	
(E)	Maximum overall depth of overhead cabinetry	13"	

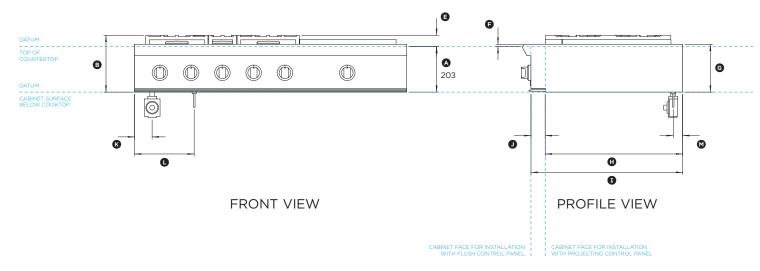
INDICATES CABINETRY CLEARANCES -----

INDICATES PRODUCT DATUM ---

DATE: **24.04.2018**



PLAN VIEW





FISHER & PAYKEL

DATA SHEET 48" Professional Gas Cooktop

Model no:

CPV2-485

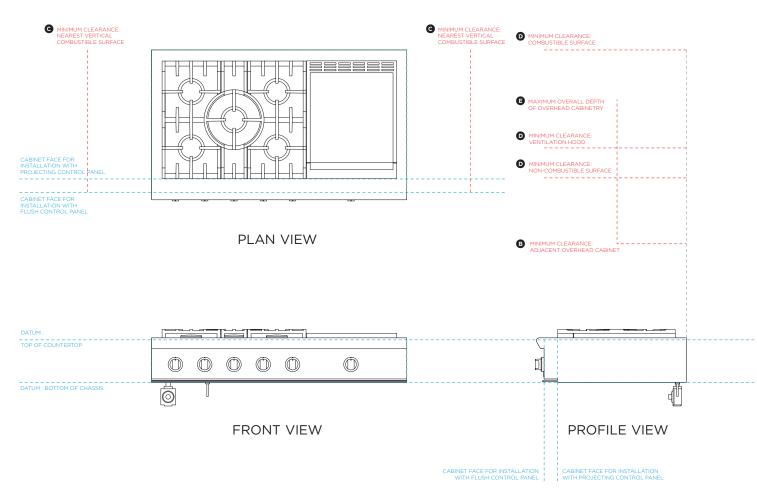
(refer page 1 for imperial measurements)

Product Dimensions	mm
Height below countertop datum to bottom of chassis	203
Overall height of product (bottom of chassis to top of grates)	253
© Overall width of cooktop	1216
Overall depth of cooktop	714
Height above countertop datum to top of grates	50
Height from countertop datum to chassis top surface	10
Height of chassis	213
Depth from rear of chassis to cabinetry datum - projecting	614
① Depth from rear of chassis to cabinetry datum – flush	677
Depth of control panel	64
Distance from left edge of chassis to centre line of gas inlet	77
Distance from left edge of chassis to centre line of power cord	267
Distance from rear edge of chassis to centre line of gas/power	42

Cutout Dimensions	mm
Overall height of cutout	203
Overall width of cutout	min 1219
Overall depth of cutout for projecting control panel	max 614
Overall depth of cutout for flush control panel	max 678

INDICATES CABINETRY DATUM ------INDICATES CUTOUT -------

DATE: **24.04.2018**





FISHER & PAYKEL

DATA SHEET 48" Professional Gas Cooktop

Model no:

CPV2-485

(refer page 2 for imperial measurements)

Cabinetry Dimensions	mm
Minimum width of ventilation hood installed above cooktop not shown*	1219
Minimum vertical distance between countertop and cabinet extending above counter	457
Minimum clearance from left and right edge of range to nearest vertical combustible surface	305
Minimum clearance from cooking surface to: - combustible surface centered above the cooking surface - combustible covering for ventilation hood centered above	54"
the cooking surface	36"
- non-combustible surface centered above the cooking surface	30"
Maximum overall depth of overhead cabinetry	330

INDICATES CABINETRY CLEARANCES -----

INDICATES PRODUCT DATUM --

DATE: **24.04.2018**